#### Lesson Worksheets

#### Lesson 1 Clay Vessels: Merging of Hand & Spirit

Clay Vessels: Merging of Hand and Spirit

Lesson	1:	Eye	Po	pper	1
--------	----	-----	----	------	---

#### **Compare and Contrast**

compare and contrast
Titles of the Artwork:
Use drawings and words show a minimum of 5 things that are the same and 5 things that are different about the pieces of artwork.
Things that are the same
Things that are different

#### Lesson 2 Sculpture: Shaping Space

Compare and Contrast
Titles of the Artwork:
Use drawings and words show a minimum of 5 things that are the same and 5 things that are different about the pieces of artwork.
Things that are the same
Things that are different

Sculpture: Shaping Space Lesson 2:

# Lesson 3 Scale: Relationship to Function & Environment

Lesson 3 Worksheet: Recording Details Name:	Date:
Use words and drawings to record the detail	s of a piece of artwork.

Scale: Relationship to Function and Environment

Scale: Relationship to Function	and Environment
Lesson 3	
Worksheet: Recording Details	
Name:	Date:

Lesson 4
Deities: Symbolism & Powers

#### Deities: Symbolism and Powers Lesson 4: Eye Popper Worksheet

#### **Compare and Contrast**

compare and contrast
Titles of the Artwork:
Use drawings and words show a minimum of 5 things that are the same and 5 things that are different about the pieces of artwork.
Things that are the same
Things that are different

Lesson 5 Subject Matter: Porcelain Poetry

Subject Matter: Porcelain Poetry Worksheet: Recording Details Name: Date: Use words and drawings to record the details of a piece of artwork. **Subject Matter: Porcelain Poetry Worksheet: Recording Details** Name: Date: Draw a symmetrical outline of a vase. Make it large and fill the space. Cut this shape out. Write your poem within the edges of your vase.

#### **Subject Matter: Porcelain Poetry** Worksheet: Recording Details

Name: Date:

The lofty pavilion of Prince Teng stands facing the river.

Sounds of jade pendants and carriage bells:

the singing and dancing is over.

Mornings, over the painted beam soar clouds from South Shore.

Evenings, through raised vermilion blinds come rain from West Mountain.

The reflection of the leisurely clouds in the lake is sadder by the day.

The scene changes, stars shift in the sky:

how many autumns have come and gone?

The pavilion's prince – where is he now?

Beyond the railing, the long river flows emptily on its own.

## Lesson 6 Utilitarian Artwork: Form & Function

## **Utilitarian Artwork: Form and Function Eye Popper Lesson 06**

	Estimated Volume	Estimated Size (dimensions)	Possible Function	Visual Clues Used
Wine Vessel (Yu) Piece-mold cast bronze Western Zhou dynasty, 11 <sup>th</sup> – 10 <sup>th</sup> century BC, probably Henan province				
Palanquin Wood with lacquer, gold leaf and gilt and copper mounts; interior painting: ink, color and gold on paper; blinds: bamboo and silk Japan, Edo period, early 19 <sup>th</sup> century				

## **Utilitarian Artwork: Form and Function Pre-Activity Lesson 06**

Estimating Volume - Sketch	Material	Storage Characteristics	Transport Characteristics	Estimate of Volume	Estimate Method	Measured Volume
1.		Ondracteristics	Onaracteristics	Volume		Volume
2.						
3.						
4.						
5.						

## **Utilitarian Artwork: Form and Function Pre-Activity Lesson 06**

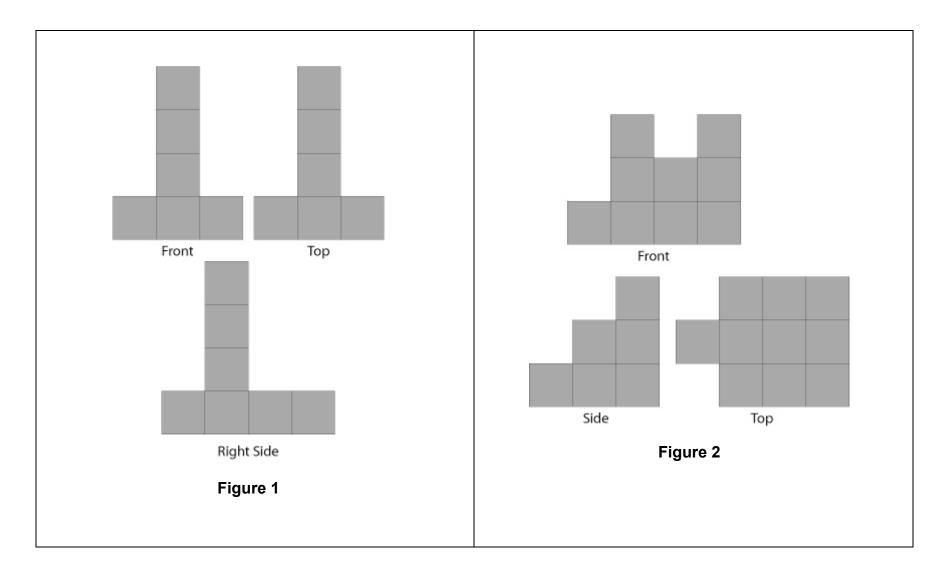
Sketch	Material	Storage Characteristics	Transport Characteristics	Estimate of Volume	Estimate Method	Measured Volume
6.						
7.						
8.						
9.						
10.						

### **Utilitarian Artwork: Form and Function Lesson 06 Pre-Activity**

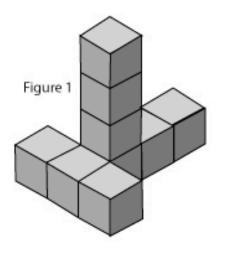
Estimating Volume - Class Record Worksheet										
	Object 1	Object 2	Object 3	Object 4	Object 5	Object 6	Object 7	Object 8	Object 9	Object 10
Group 1	0	0	0	0	0	0	0	0	0	C
Group 2										
Group 3										
Group 4										
Group 5										
Group 6										
Group 7										
Group 8										
Group 9										
Group 10										
Avg. Volume	0	0	0	0	0	0	0	0	0	С

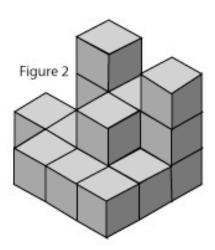
## Lesson 8 Scenes: Different Views & Locations

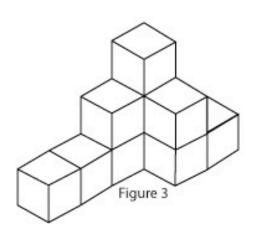
#### Scenes: Different Views and Locations Lesson 08 – Motivation Worksheet or Transparency

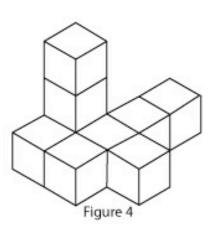


## **Answer Key**









Make a transparency or build with blocks.

#### Scenes: Different Views and Locations Lesson 08 – Motivation Worksheet or Transparency

